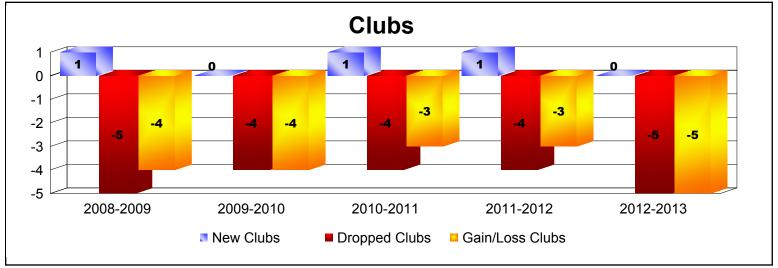
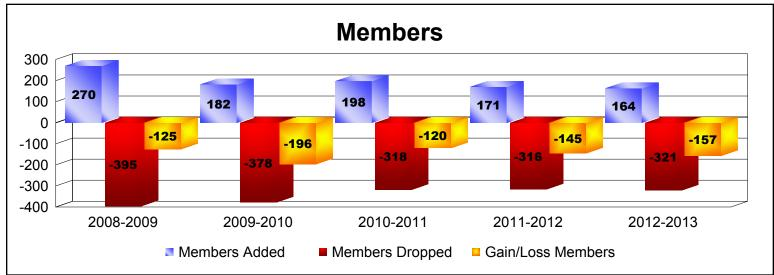
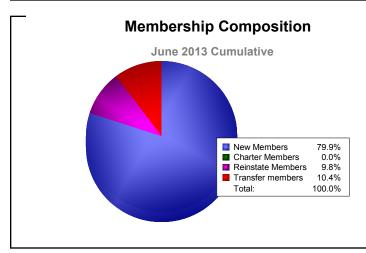
District 335 A

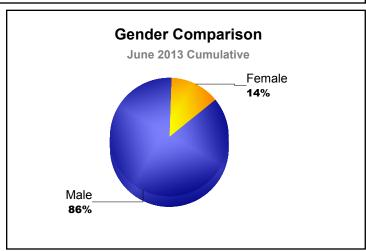
As of June 2013 Cumulative

Year	New Clubs	Dropped Clubs	Gain/ Loss Clubs	New Members	Charter Members	Reinstate Members	Transfer Members	Total Member Added	Total Members Dropped	Gain/ Loss Members
2008-2009	1	-5	-4	204	30	7	29	270	-395	-125
2009-2010	0	-4	-4	139	0	5	38	182	-378	-196
2010-2011	1	-4	-3	145	21	4	28	198	-318	-120
2011-2012	1	-4	-3	139	20	3	9	171	-316	-145
2012-2013	0	-5	-5	131	0	16	17	164	-321	-157
Average	1	-4	-4	152	14	7	24	197	-346	-149









MBR0065 Page 1 of 1 9/12/2013 11:20:07AM